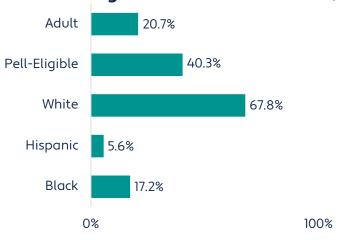
# **State of Tennessee**

### Number Of Public Institutions: 49

TN Colleges of Applied Technology: 27 Community Colleges: 13 Four-Year Institutions: 9



#### Total Undergraduate Headcount: 202,634

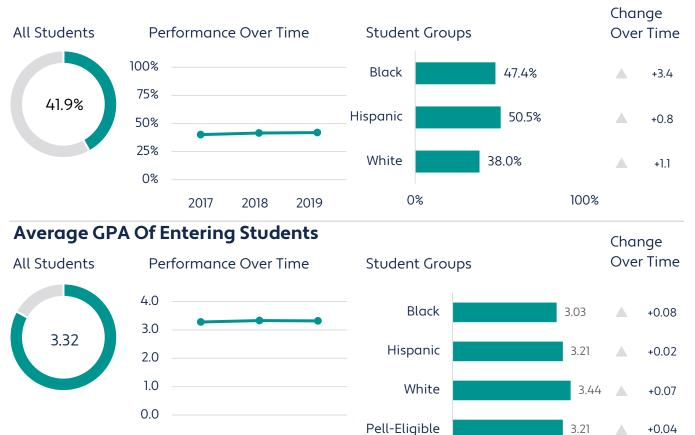
## Key Takeaways

- Black students are more than twice as likely as White students to be academically underprepared by the K-12 system when entering higher education.
- 2 Half of all college-intending Hispanic students melt in the summer between high school and higher education.
- Black, Hispanic, and Pell-eligible students have seen tremendous positive completion growth, though the postsecondary system has not yet ensured that a majority of students in these groups earn a degree within six-years of enrollment.
- (4) Tennessee postsecondary graduates working full time three years after completion earn, on average, one and a half times more annually than high school graduates who do not enroll in higher education.

#### State of Tennessee

## **Preparation Measures**

## Summer Melt Rate



#### **ACT Score Distribution Of Entering Students**

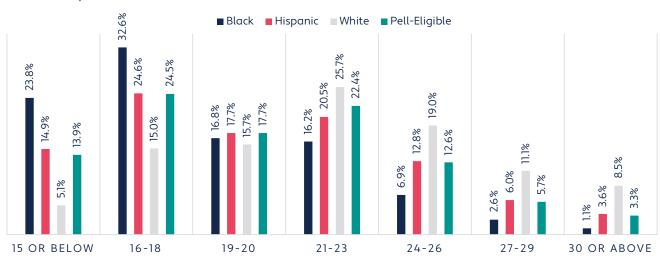
2017

2018

2019

0.0

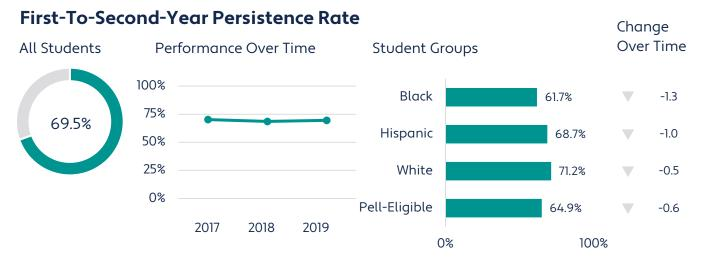
Student Groups



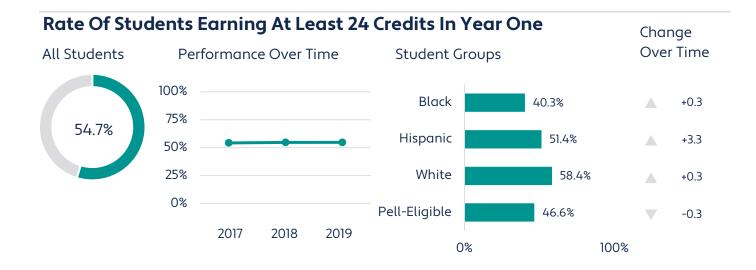
4.0

State of Tennessee

## Persistence Measures

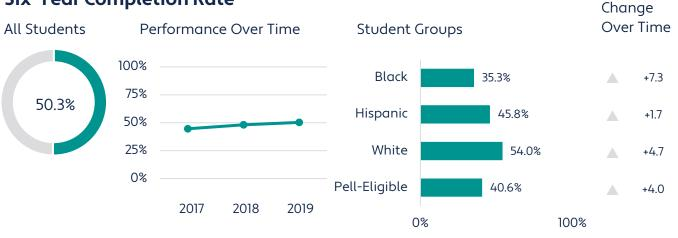


🕆 First-to-second-year persistence rates have declined over time for all students.



# Success Measures

### **Six-Year Completion Rate**



Black, Hispanic, and Pell-eligible students have seen tremendous positive completion growth, though the postsecondary system has not yet ensured that a majority of students in these groups earn a degree within six years of enrollment.

